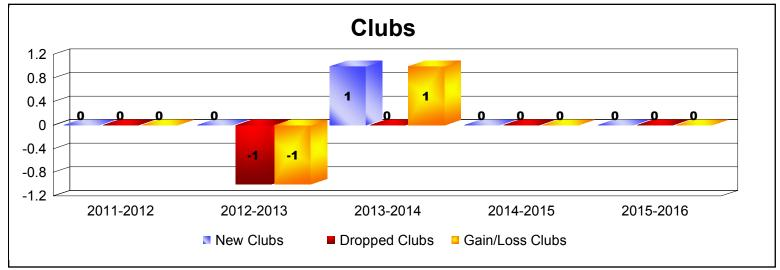
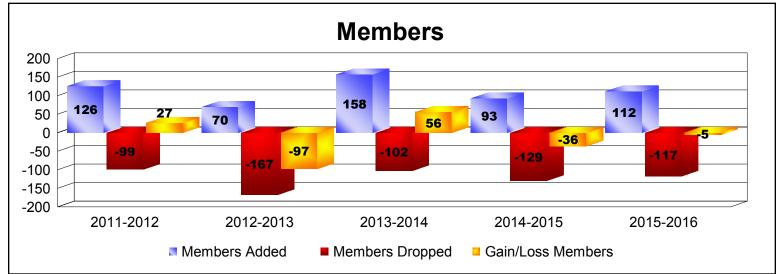
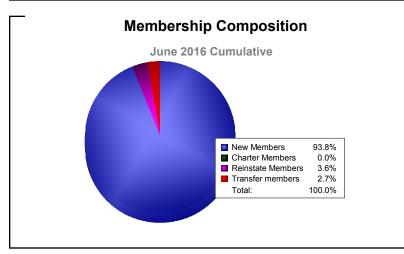
District 51 C

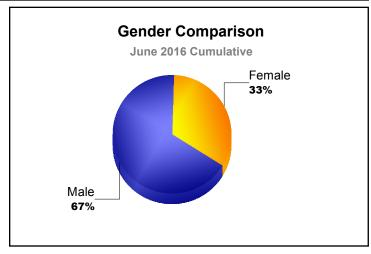
As of June 2016 Cumulative

Year	New Clubs	Dropped Clubs	Gain/ Loss Clubs	New Members	Charter Members	Reinstate Members	Transfer Members	Total Member Added	Total Members Dropped	Gain/ Loss Members
2011-2012	0	0	0	98	0	23	5	126	-99	27
2012-2013	0	-1	-1	67	1	0	2	70	-167	-97
2013-2014	1	0	1	107	34	12	5	158	-102	56
2014-2015	0	0	0	83	1	3	6	93	-129	-36
2015-2016	0	0	0	105	0	4	3	112	-117	-5
Average	0	0	0	92	7	8	4	112	-123	-11







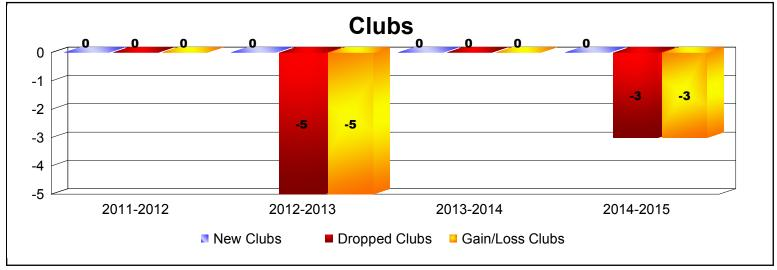


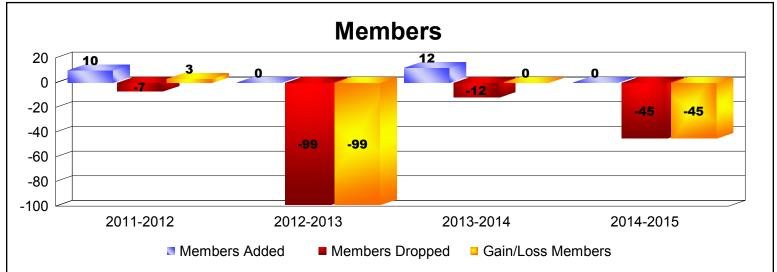
MBR0065 Page 1 of 2 9/15/2016 10:46:29AM

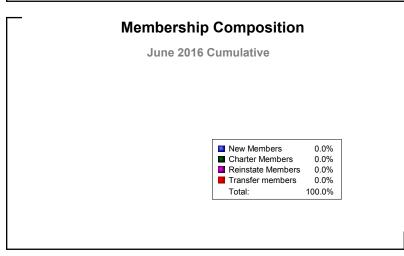
District 51 C

As of June 2016 Cumulative

Year	New Clubs	Dropped Clubs	Gain/ Loss Clubs	New Members	Charter Members	Reinstate Members	Transfer Members	Total Member Added	Total Members Dropped	Gain/ Loss Members
2011-2012	0	0	0	9	0	1	0	10	-7	3
2012-2013	0	-5	-5	0	0	0	0	0	-99	-99
2013-2014	0	0	0	0	0	12	0	12	-12	0
2014-2015	0	-3	-3	0	0	0	0	0	-45	-45
Average	0	-2	-2	2	0	3	0	6	-41	-35









MBR0065 Page 2 of 2 9/15/2016 10:46:29AM